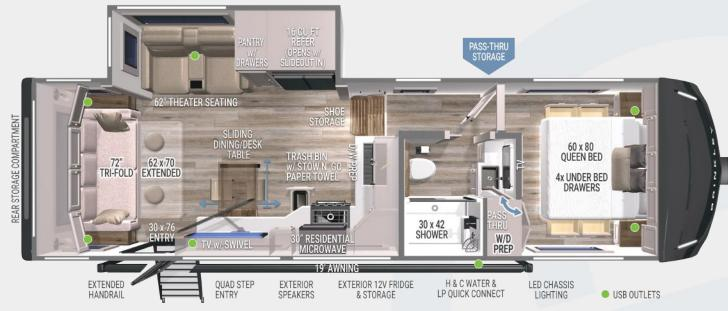
Standard Run MSRP \$99,630



FEATURES:

- 72" Trifold Sofa (62"x70" Sleeper)
- Sliding Desk/Dining Table w/ Storage Drawer
- 50" Articulating TV
- Solid Surface Countertops
- Dishwasher Prep
- Brinkley CraftSense[™] Wood Trim Construction
- Premium Residential Cabinets & Drawers w/ Dovetail Joints
- Kitchen & Living Room Flush Floor Main Slide
- 13.5k Front AC w/ Heat Pump
- Furrion 18k Chill[®] Cube Rear AC
- Large Pantry w/ Pull-Out Drawers
- One-Piece Fiberglass Shower
- Washer/Dryer Prep (Stackable or Combo)

- 4 Under-Bed Storage Drawers
- Rockford Stereo w/ App Control + Subwoofer Prep
- Residential Queen Memory Foam Mattress w/ Nightstands, Outlets & USB & USB-C
- Square Euro Frameless Windows w/ 6" Openings
- Integrated Window Screens & Insulated Blackout Blinds (No Valances)
- Brinkley Automotive-Grade Sealant Package
- Automotive Grade Front Cap, Lights, & Lens
- Sleek Styling w/ Automotive-Grade Exterior Graphics
- 2 Hot/Cold Outdoor Showers (BOTH sides of coach)
- Tankless On-Demand Water Heater
- Heated Enclosed Underbelly (Circulated)
- Exterior 12V Refrigerator (3.3 cu. ft.)

SPECIFICATIONS:

- UVW 10,291 lbs.
- GVWR 13,995 lbs.
- Hitch Weight 1,809 lbs.
- Exterior Length 29' 11"
- Overall Height w/ AC 13' 3"
- Width 96"
- Bath & Bedroom Height 79 1/2"
- Slide Height 76"
- Axles Tandem 7,000 lbs.
- Wheels & Tires 17.5" H-Rated
- Fresh Water Capacity 75 gal
- Gray Water Capacity 90 gal (True)
- Black Water Capacity 45 gal
- Insulation Floors/Ceiling R40, Walls R11
- One-Touch Automatic 4-Point Leveling System
- Industry First Low Maintenance Roof
- On-Command[™] Utility Center w/ Retractable 65' Water Hose
- Heated Tanks w/ Electric Waste Valves w/ Manual-Override
- CURT Touring Coil Suspension System w/ ABS Brakes
- CURT Helux[™] King Pin w/ Coil Spring & Shock-Absorber
- 370W Solar Panel w/ 60AMP MPPT Controller (Inverter Prep & Lithium Ready)

FACTORY OPTIONS:

- Dual Pane Windows \$1,731
- Gen-Y[®] Executive Gooseneck
- w/ SnapLatch Torsion Flex \$1,876



Optional equipment & props may be shown. All content is subject to change without notice. Please consult with your dealer for current information.







AVAILABLE STARTING IN JUNE Standard Run MSRP **\$107,637**



FEATURES:

- Private Bunkroom w/ Large Bottom Bunk, Extra Large L Shaped Top Bunk, & Storage Drawers
- 64" Trifold Sofa (54"x70" Sleeper)
- Sliding Desk/Dining Table w/ Storage Drawer
- 50" Articulating TV
- Rockford Stereo w/ App Control + Subwoofer Prep
- Solid Surface Countertops
- Dishwasher Prep
- Brinkley CraftSense[™] Wood Trim Construction
- Premium Residential Cabinets & Drawers
 w/ Dovetail Joints
- Kitchen & Living Room Flush Floor Main Slide
- Road Mode: Access to Fridge, Bedroom, Bunks & Bathroom w/ Slide In
- 13.5k Front AC

- Furrion 18k Chill® Cube Rear AC
- Large Pantry w/ Pull-Out Drawers
- One-Piece Fiberglass Shower
- Washer/Dryer Prep (Stackable or Combo)
- Residential Queen Memory Foam Mattress w/ Nightstands, Outlets & USB & USB-C
- Square Euro Frameless Windows w/ 6" Openings
- Integrated Window Screens & Insulated Blackout Blinds
- Brinkley Automotive-Grade Sealant Package
- Automotive-Grade Front Cap, Lights, & Lens
- Sleek Styling w/ Automotive-Grade Exterior Graphics
- 2 Hot/Cold Outdoor Showers (BOTH Sides of Coach)
- Tankless On-Demand Water Heater
- Heated Enclosed Underbelly (Circulated)
- Below I-Beam Storage Compartments

SPECIFICATIONS:

- UVW 11,834 lbs.
- GVWR 14,995 lbs.
- Hitch Weight 1,978 lbs.
- Exterior Length 34' 9"
- Overall Height w/ AC 13' 3"
- Width 96"
- Bath & Bedroom Height 79 1/2"
- Slide Height 76"
- Axles Tandem 7,000 lbs.
- Wheels & Tires 17.5" H-Rated
- Fresh Water Capacity 75 gal
- Gray Water Capacity 80 True + 40 gal
- Black Water Capacity 40 gal
- Insulation Floors/Ceiling R40, Walls R11
- Exterior Refrigerator & Storage Drawers w/ Work Surface
- One-Touch Automatic 4-Point Leveling System
- On-Command[™] Utility Center w/ Retractable 65' Water Hose
- Heated Tanks w/ Electric Waste Valves w/ Manual-Override
- CURT Touring Coil Suspension System w/ ABS Brakes
 Arti Susan L Duranzia Brakes
 - + Anti-Sway + Dynamic Brake Boosters
- CURT Helux[™] King Pin w/ Coil Spring & Shock-Absorber
- 370W Solar Panel w/ 60AMP MPPT Controller (Inverter Prep & Lithium Ready)

FACTORY OPTIONS:

- Dual Pane Windows \$1,731
- Gen-Y[®] Executive Gooseneck
 w/ SnapLatch Torsion Flex \$1,876



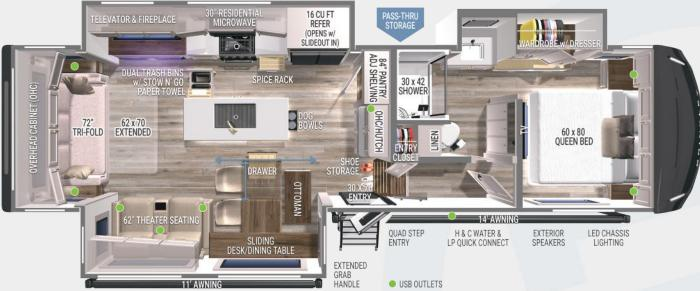
Optional equipment & props may be shown. All content is subject to change without notice. Please consult with your dealer for current information.

LAMESA V.com 800-496-8778





Standard Run MSRP \$110,277



FEATURES:

- Sliding Desk/Dining Table w/ Extending Leaves & Storage Drawer (Seats up to 4)
- Dual Pull-Out Trash Bins w/ Integrated Stow N' Go Paper Towel Holder
- Brinklev CraftSense[™] Wood Trim Construction
- Premium Residential Cabinets & Drawers w/ Dovetail Joints
- 84" Pantry w/ Adjustable Shelves & Appliance Outlet
- Residential End Tables w/ Flip-Up Charging Station & Storage
- Kitchen & Living Room/Dining Room Flush Floor Slides
- Rockford Stereo w/ App Control + Subwoofer Prep
- 18 Outlets & 6 Outlets w/ USB & USB-C
- Pet Feeder w/ Removable Pet Bowls

- · Bedside Shelves & Outlets w/ USB & USB-C
- Walkthrough Bathroom
- Square Euro Frameless Windows w/ 6" Openings (Dual Pane Optional)
- Integrated Window Screens & Insulated Blackout Blinds
- Automotive Grade Front Cap, Lights, & Lens
- 370W Solar Panel w/ 60AMP MPPT Controller (Inverter Prep & Lithium Ready)
- 13.5k Front AC w/ Heat Pump
- Furrion 18k Chill[®] Cube Rear AC
- Basement Utility Access w/ & Motion Lights
- Over 100 Cubic Feet of Exterior Storage w/ Tough Ply Liner
- Rear Storage Compartment (48"x40"x15")

SPECIFICATIONS:

- UVW 11,674 lbs.
- GVWR 14,995 lbs.
- Hitch Weight 2,081 lbs.
- Exterior Length 32' 11"
- Overall Height w/ AC 13' 2"
- Width 96"
- Bath & Bedroom Height 79 1/2"
- Slide Height 76"
- Axles Tandem 7,000 lbs.
- Wheels & Tires 17.5" H-Rated (16 ply)
- Fresh Water Capacity 75 gal
- Gray Water Capacity 90 gal (True)
- Black Water Capacity 45 gal
- Insulation Floors/Ceiling R40, Walls R11
- 2 Hot/Cold Outdoor Showers (BOTH sides of coach)
- Industry First Brass Plumbing Connections
- Industry First Low Maintenance Roof
- Built-in Wire Conduit from Roof to Basement
- CURT Touring Coil Suspension System w/ ABS Brakes
- CURT Helux[™] King Pin w/ Coil Spring & Shock-Absorber
- One-Touch Automatic 4-Point Leveling System
- Electric Waste Valves w/ Indicator Light & Manual-Override

FACTORY OPTIONS:

- Dual Pane Windows \$1,731
- Gen-Y[®] Executive Gooseneck w/ SnapLatch Torsion Flex \$1,876



Optional equipment & props may be shown. All content is subject to change without notice. Please consult with your dealer for current information.





BRINKLEY





FEATURES:

- Sliding Desk/Dining Table w/ Extending Leaves & Storage Drawer (Seats up to 4)
- 84" Pantry w/ Adjustable Shelves & Appliance Outlet
- Brinkley CraftSense[™] Wood Trim Construction
- Premium Residential Cabinets & Drawers w/ Dovetail Joints
- Kitchen & Living Room/Dining Room Flush Floor Slides
- Residential End Tables w/ Flip-Up Charging Station & Storage
- · 20 Outlets & 6 Outlets w/ USB & USB-C
- Pet Feeder w/ Removable Pet Bowls
- Bedside Shelves & Outlets w/ USB & USB-C
- Hidden Sliding Dresser Top Storage Compartment
- Tip-To-Clean Quad Entry Steps

- Rockford Stereo w/ App Control + Subwoofer
- Square Euro Frameless Windows w/ 6" Openings
- Integrated Window Screens & Insulated Blackout Blinds (No Valances)
- Automotive Grade Front Cap, Lights, & Lens
- Sleek & Clean Styling w/ Automotive-Grade Exterior Graphics
- 13.5k Front AC w/ Heat Pump
- Furrion 18k Chill[®] Cube Rear AC
- Over 130 Cu. Ft. of Exterior Storage w/ Tough Ply Liner
- Rear Storage Compartment (48"x40"x15")
- · 2 Hot/Cold Outdoor Showers (BOTH sides of coach)
- One-Touch Automatic 4-Point Leveling System
- CURT Touring Coil Suspension System w/ ABS Brakes

SPECIFICATIONS:

- UVW 11,923 lbs.
- GVWR 15,495 lbs.
- Hitch Weight 2,142 lbs.
- Exterior Length 34' 11"
- Overall Height w/ AC 13' 2"
- Width 96"
- Bath & Bedroom Height 79 1/2"
- Slide Height 76"
- Axles Tandem 7,000 lbs.
- Wheels & Tires 17.5" H-Rated (16 ply)
- Fresh Water Capacity 75 gal
- Gray Water Capacity 90 gal (True)
- Black Water Capacity 45 gal
- Insulation Floors/Ceiling R40, Walls R11
- CURT Helux[™] King Pin w/ Coil Spring & Shock-Absorber
- · Built-in Wire Conduit from Roof to Basement
- Industry First Brass Plumbing Connections
- Industry First Low Maintenance Roof
- · Basement Utility Access w/ Motion Lights
- Electric Waste Valves w/ Indicator Light
 & Manual-Override
- 370W Solar Panel w/ 60AMP MPPT Controller (Inverter Prep & Lithium Ready)

FACTORY OPTIONS:

- Queen Bed w/ Nightstands \$428
- Dual Pane Windows \$1,731
- Gen-Y[®] Executive Gooseneck w/ SnapLatch Torsion Flex \$1,876

Optional equipment & props may be shown. All content is subject to change without notice. Please consult with your dealer for current information.



LaMesaRV.com 800-496-8778



BRINKLEY





FEATURES:

- Flip-Down Island Bar w/ Stools
- Brinkley CraftSense[™] Wood Trim Construction
- Premium Residential Cabinets & Drawers
 w/ Dovetail Joints
- Kitchen & Living Room/Dining Room Flush Floor Slides
- 13.5k Front AC w/ Heat Pump
- Furrion 18k Chill® Cube Rear AC
- Dual Pull-Out Trash Bins w/ Integrated Stow N' Go Paper Towel Holder
- 84" Pantry w/ Adjustable Shelves & Appliance Outlet
- · 20 Outlets & 6 Outlets w/ USB & USB-C
- Built-in Wire Conduit from Roof to Basement
- Pet Feeder w/ Removable Pet Bowls
- Stacked Rear Bunks w/ Double Mattresses (54"x74")

- · Bedside Shelves & Outlets w/ USB & USB-C
- Wardrobe Closet w/ Dresser
- Rockford Stereo w/ App Control + Subwoofer Prep
- Square Euro Frameless Windows w/ 6" Openings (Dual Pane Optional)
- Integrated Window Screens & Insulated Blackout Blinds (No Valances)
- Brinkley Automotive-Grade Sealant Package
- Automotive Grade Front Cap, Lights, & Lens
- Sleek & Clean Styling w/ Automotive-Grade Exterior Graphics
- Over 160 Cubic Feet of Exterior Storage w/ Tough Ply Liner
- Large Rear & Campside Accessible Compartment w/ Motion Lighting & Power Outlets

SPECIFICATIONS:

- UVW 12,146 lbs.
- GVWR 15,495 lbs.
- Hitch Weight 2,168 lbs.
- Exterior Length 34' 11"
- Overall Height w/ AC 13' 2"
- Width 96"
- Bath & Bedroom Height 79 1/2"
- Slide Height 76"
- Axles Tandem 7,000 lbs.
- Wheels & Tires 17.5" H-Rated (16 ply)
- Fresh Water Capacity 75 gal
- Gray Water Capacity 90 gal (True)
- Black Water Capacity 45 gal
- Insulation Floors/Ceiling R40, Walls R11
- 2 Hot/Cold Outdoor Showers (BOTH sides of coach)
- Industry First Low Maintenance Roof
- Basement Utility Access w/ Sliding Doors
 & Motion Lights
- One-Touch Automatic 4-Point Leveling System
- CURT Touring Coil Suspension System w/ ABS Brakes
- CURT Helux[™] King Pin w/ Coil Spring & Shock-Absorber
- · Electric Waste Valves w/ Manual-Override
- 370W Solar Panel w/ 60AMP MPPT Controller (Inverter Prep & Lithium Ready)

FACTORY OPTIONS:

- Dual Pane Windows \$1,731
- Gen-Y[®] Executive Gooseneck w/ SnapLatch Torsion Flex \$1,876



Optional equipment & props may be shown. All content is subject to change without notice. Please consult with your dealer for current information.





BRINKLEY

For More Information, MSRP, Photos, Videos & Why Brinkley go to **BrinkleyRV.com**



Standard Run MSRP \$118,957

SPECIFICATIONS:

UVW – 13,127 lbs.
GVWR – 16,995 lbs.

Hitch Weight – 2,286 lbs.

Axles – Tandem 8,000 lbs.

Overall Height w/ AC – 13' 4"

Bath & Bedroom Height - 79 ½"

Exterior Length – 36' 7"



FEATURES:

- Beverage Center w/ Wine Storage, 12V Mini Fridge & 18" x 32" Dish Washer (DW) Prep
- Large Pantry w/ Adjustable Shelves & Appliance Outlet
- Sliding Desk/Dining Table w/ Extending Leaves & Storage Drawer (Seats up to 4)
- Brinkley CraftSense[™] Wood Trim Construction
- Premium Residential Cabinets & Drawers w/ Dovetail Joints
- Kitchen & Living Room/Dining Room Flush Floor Slides
- Pet Feeder w/ Removable Pet Bowls
- 64" Trifold Sofa (54"x70" Sleeper)
- Bedside Shelves & Outlets w/ USB & USB-C
- Hidden Sliding Dresser Top Storage Compartment
- Tip-To-Clean Quad Entry Steps

- Square Euro Frameless Windows w/ 6" Openings (Dual Pane Optional)
- Integrated Window Screens & Insulated Blackout Blinds (No Valances)
- Automotive Grade Front Cap, Lights, & Lens
- Sleek & Clean Styling w/ Automotive-Grade Exterior Graphics
- 13.5k Front AC w/ Heat Pump
- Furrion 18k Chill® Cube Rear AC
- Rockford Stereo w/ App Control + Subwoofer Prep
- Wide Stance Hydraulic Leveling Jacks & Oversized Front Storage
- Under I-Beam Storage Boxes
- Built-in Wire Conduit from Roof to Basement
- Basement Utility Access w/ Motion Lights

Fresh Water Capacity – 150 gal Gray Water Capacity – 90 True + 30 gal

Width – 96"

Slide Height - 76"

- Black Water Capacity 45 gal
- Insulation Floors/Ceiling R40, Walls R11

Wheels & Tires – 17.5" H-Rated (16 ply)

- Industry First Low Maintenance Roof
- Electric Waste Valves w/ Indicator Light & Manual-Override
- 370W Solar Panel w/ 60AMP MPPT Controller (Inverter Prep & Lithium Ready)
- One-Touch Automatic 6-Point Leveling System
- Brinkley Automotive-Grade Sealant Package
- CURT Touring Coil Suspension System w/ ABS Brakes
- CURT Helux[™] King Pin w/ Coil Spring & Shock-Absorber

FACTORY OPTIONS:

- Queen Bed w/ Nightstands \$428
- Dual Pane Windows \$1,731
- Gen-Y[®] Executive Gooseneck w/ SnapLatch Torsion Flex \$1,876

Optional equipment & props may be shown. All content is subject to change without notice. Please consult with your dealer for current information.

LaMESA RES LaMesaRV.com 800-496-8778



For More Information, MSRP, Photos, Videos & Why Brinkley go to **BrinkleyRV.com**





FEATURES:

- Sliding Desk/Dining Table w/ Extending Leaves & Storage Drawer (Seats up to 4)
- Dual Pull-Out Trash Bins w/ Integrated Stow N' Go Paper Towel Holder
- 84" Pantry w/ Adjustable Shelves & Appliance Outlet
- Brinkley CraftSense[™] Wood Trim Construction
- Premium Residential Cabinets
 & Drawers w/ Dovetail Joints
- Kitchen & Living/Dining Room Flush Floor Slides
- Bedside Shelves & Outlets w/ USB & USB-C
- Hidden Sliding Dresser Top Storage Compartment
- 24+ outlets and 6 outlets w/ USB & USB-C
- Pull-Out Storage for 'Stewy' w/ Removable Pet Bowls
- Automotive Grade Front Cap, Lights, & Lens
- Square Euro Frameless Windows w/ 6" Openings (Dual Pane Optional)

- Rockford Stereo w/ App Control + Subwoofer Prep
- · Integrated Window Screens & Insulated Blackout Blinds
- 370W Solar Panel w/ 60AMP MPPT Controller (Inverter Prep & Lithium Ready)
- · 2 Hot/Cold Outdoor Showers (BOTH sides of coach)
- Industry First Brass Plumbing Connections
- Large Exterior Storage w/ Tough Ply Liner
- Built-in Wire Conduit from Roof to Basement
- Industry First Low Maintenance Roof
- Electric Waste Valves w/ Indicator Light & Manual-Override
- One-Touch Automatic 6-Point Leveling System
- CURT Touring Coil Suspension System w/ ABS Brakes
- CURT Helux[™] King Pin w/ Coil Spring & Shock-Absorber
- 13.5k Front AC w/ Heat Pump
- Furrion 18k Chill® Cube Rear AC

SPECIFICATIONS:

- UVW 13,898 lbs.
- GVWR 17,495 lbs.
- Hitch Weight 2,391 lbs.
- Exterior Length 38' 11"
- Overall Height w/ AC 13'4"
- Width 96"
- Bath & Bedroom Height 79 1/2"
- Slide Height 76"
- Axles Tandem 8,000 lbs.
- Wheels & Tires 17.5" H-Rated (16 ply)
- Fresh Water Capacity 75 gal.
- Gray Water Capacity 90 True + 45 gal.
- Black Water Capacity 45 gal.
- Insulation Floors/Ceiling R40, Walls R11

Outdoor Kitchen & Patio Highlights:

- Cabinet Storage, Work Surface, & Bar Sink
- Large 4.5 Cu.Ft. Refrigerator
- 50" Smart TV on Swivel Mount
- Zero-Gravity Rear Patio w/ Electric Top Latches
- Residential Style Wire Patio Railing, Power Awning
 w/ LED Lighting, & Steps
- Two-Sided MOLLE Panel w/ Prep Table & Cup Holders
- Patio Door w/ Tinted Glass
- EZ-Load Rear Cargo Access Door

FACTORY OPTIONS:

- Queen Bed w/ Nightstands \$428
- Dual Pane Windows \$1,731
- Gen-Y[®] Executive Gooseneck
 w/ SnapLatch Torsion Flex \$1,876

Optional equipment & props may be shown. All content is subject to change without notice. Please consult with your dealer for current information.

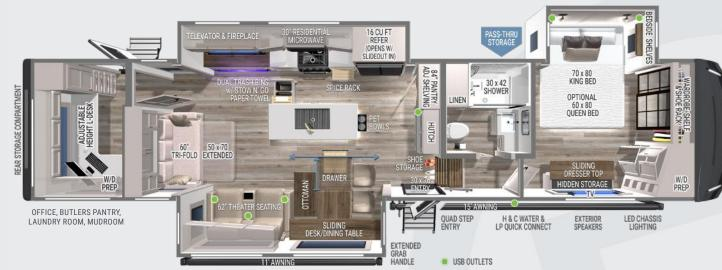




For More Information, MSRP, Photos, Videos & Why Brinkley go to **BrinkleyRV.com**



Standard Run MSRP \$124,520



LaMesaRV.com

800-496-8778

FEATURES:

- Sliding Desk/Dining Table w/ Extending Leaves & Storage Drawer (Seats up to 4)
- 84" Pantry w/ Adjustable Shelves & Appliance Outlet
- Brinkley CraftSense[™] Wood Trim Construction
- Premium Residential Cabinets & Drawers w/ Dovetail Joints
- Kitchen & Living Room/Dining Room Flush Floor Slides
- Pet Feeder w/ Removable Bowls
- Bedside Shelves & Outlets w/ USB & USB-C
- Hidden Sliding Dresser Top Storage Compartment
- Tip-To-Clean Quad Entry Steps
- Square Euro Frameless Windows w/ 6" Openings
- Integrated Window Screens & Insulated Blackout Blinds (No Valances)
- Automotive Grade Front Cap, Lights, & Lens
- Industry First Brass Plumbing Connections

- · Sleek & Clean Styling w/ Automotive-Grade Exterior Graphics
- 13.5k Front AC w/ Heat Pump
- Furrion 18k Chill[®] Cube Rear AC
- 2 Hot/Cold Outdoor Showers (BOTH sides of coach)
- Wide Stance Hydraulic Leveling Jacks & Oversized Front Storage
- Built-in Wire Conduit from Roof to Basement
- Industry First Low Maintenance Roof
- Basement Utility Access w/ Motion Lights
- Electric Waste Valves w/ Indicator Light & Manual-Override
- Rockford Stereo w/ App Control + Subwoofer Prep
- CURT Touring Coil Suspension System w/ ABS Brakes
- CURT Helux[™] King Pin w/ Coil Spring & Shock-Absorber
- 370W Solar Panel w/ 60 AMP MPPT Controller (Inverter Prep & Lithium Ready)

SPECIFICATIONS:

- UVW 13.838 lbs.
- GVWR 17,495 lbs.
- Hitch Weight 2,525 lbs.
- Exterior Length 39' 11"
- Overall Height w/ AC 13' 4"
- Width 96"
- Bath & Bedroom Height 79 ½"
- Slide Height 76"
- Axles Tandem 8,000 lbs.
- Wheels & Tires 17.5" H-Rated (16 ply)
- Fresh Water Capacity 75 gal
- Gray Water Capacity 90 True + 30 gal
- Black Water Capacity 45 gal
- Insulation Floors/Ceiling R40, Walls R11

Multipurpose Flex Space Highlights:

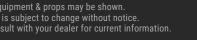
- Electric Adjustable Height Solid Surface Countertop/Desk w/ 6 Outlets
- 60"x70" of Usable Floor Space Under Countertop
- Overhead Cabinets & Floor to Ceiling Cabinet w/ Drawers
- · Dual Washer/Dryer Prep (Combo/Side-by-side in Flex Space, Stackable/Combo in Bedroom)
- Off-Camp Side Second Entry Door

FACTORY OPTIONS:

- Queen Bed w/ Nightstands \$428
- Dual Pane Windows \$1,731
- Gen-Y[®] Executive Gooseneck w/ SnapLatch Torsion Flex \$1,876



Optional equipment & props may be shown. All content is subject to change without notice. Please consult with your dealer for current information.





FEATURES:

- Sliding Desk/Dining Table w/ Extending Leaves & Storage Drawer (Seats up to 4)
- Pet Feeder w/ Removable Pet Bowls
- Kitchen & Living Room/Dining Room Flush Floor Slides
 Large Exterior Storage Compartments
- 84" Pantry w/ Adjustable Shelves & Appliance Outlet
- Brinkley CraftSense[™] Wood Trim Construction
- Premium Residential Cabinets & Drawers w/ Dovetail Joints
- Residential End Tables w/ Flip-Up Charging & Storage
- Bedside Shelves & Outlets w/ USB & USB-C
- Hidden Sliding Dresser Top Storage Compartment
- 24+ outlets and 6 outlets w/ USB & USB-C
- Square Euro Frameless Windows w/ 6" Openings (Dual Pane Optional)
- Integrated Window Screens & Insulated Blackout Blinds (No Valances)
- Industry First Brass Plumbing Connections

- Automotive Grade Front Cap, Lights, & Lens
- Basement Utility Access w/ Motion Lights
- 2 Hot/Cold Outdoor Showers (BOTH sides of coach)
 Exterior Refrigerator & Storage Drawers
- w/ Tough Ply Liner
- Rear Storage Compartment (48"x40"x15")
- Built-in Wire Conduit from Roof to Basement
- Industry First Low Maintenance Roof
- Rockford Stereo w/ App Control + Subwoofer Prep
- CURT Helux[™] King Pin w/ Coil Spring & Shock-Absorber
- CURT Touring Coil Suspension System w/ ABS Brakes
- Electric Waste Valves w/ Indicator Light & Manual-Override
- Wide Stance 6-Point Hydraulic Leveling Jacks & Oversized Front Storage
- 370W Solar Panel w/ 60AMP MPPT Controller (Inverter Prep & Lithium Ready)

SPFCIFICATIONS:

- UVW 14,695
- GVWR 17.695
- Hitch Weight 2,591
- Exterior Length 41' 9"
- Overall Height w/ AC 13' 4"
- Width 96"
- Bath & Bedroom Height 79 1/2"
- Slide Height 76"
- Axles Tandem 8,000 lbs.
- Wheels & Tires 17.5" H-Rated (16 ply)
- Fresh Water Capacity 75 gal
- Gray Water Capacity 90 gal (True)
- Black Water Capacity 45 gal
- Insulation Floors/Ceiling R40, Walls R11
- 13.5k Front AC & 13.5k Bonus Room AC w/ Heat Pumps + Furrion 18k Chill[®] Cube Rear AC
- w/ Work Surface

Bonus Room Highlights:

- Sofa Bed (48"x72")
- Trundle Bed (32"x72")
- Overhead Flip Bunk (32"x72")
- Dresser w/ 50" Smart TV & Pull-Out Desk (27"x 41.5")

FACTORY OPTIONS:

- Queen Bed w/ Nightstands \$428
- Dual Pane Windows \$1,731
- 72" Trifold Sofa (62"x70" Sleeper w/ Reclining Back) \$428

For More Information, MSRP, Photos,

Videos & Why Brinkley go to BrinkleyRV.com

 Gen-Y[®] Executive Gooseneck w/ SnapLatch Torsion Flex \$1,876



Optional equipment & props may be shown. All content is subject to change without notice. Please consult with your dealer for current information.

